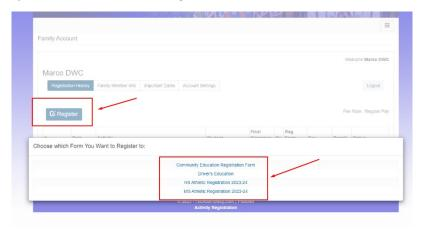
Step 1. Go to https://cookcountyschools-ar.rschooltoday.com/ and click the "Activity Registration Icon" or "View My Account" button.



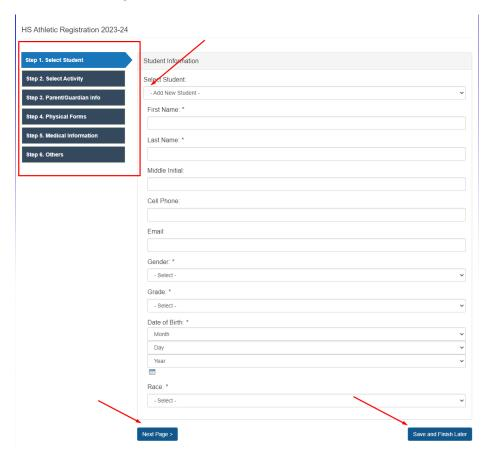
Step 2. Log in to your family account or create a new account for first-time users.



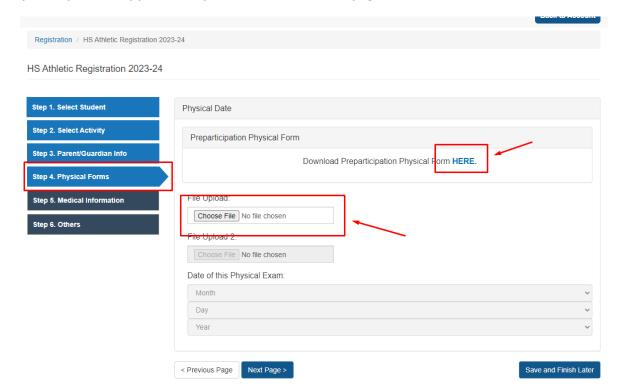
Step 3. In the Family Account, click on the "Register" button.



Step 4. Fill in the Registration Forms with the required fields and finish all the steps. Click on the Next button to continue with the Registration or click on Save and Finish Later to continue at a later time.

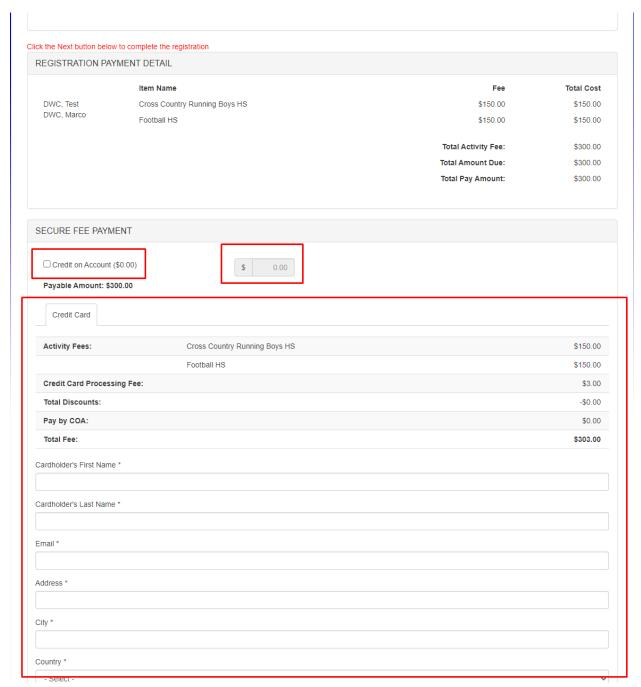


Step 5. In Step 4. Physical Forms Section, you may download the Pre-Participation Physical Form. You may also upload a copy of the Physical Form on the same page.





Step 7. On the secure check-out page, you may select Credit on Account Payment (if a fund is added to a COA) or pay through a credit/cash card.



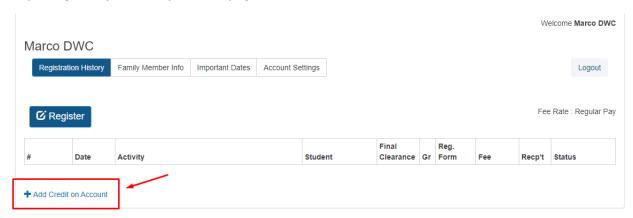
Step . Once the form is completed, please click the "Submit" button to submit the Registration.



Step 7. Once the form is submitted, you will receive an email notification that your submission is successful.

Adding Fund to Credit on Account

Step 1.Log in to your family account page and click on Add Credit on Account



Step 2. Add the amount you want to add to the credit on account and proceed to the secure payment page.



Notes:

- * Credit on Account cannot be refunded to the credit card used. Please reach out to the school if you want to have your credit on account refunded.
- ** Credit on account is not expiring. You can use it for future registrations. You can save credit card fees by putting a credit on your account at once to use for multiple registrations.